TUBULAR LIGHT enl-TL366



The TL366 is a robust IP66 luminaire suitable for agricultural, manufacturing and other applications that require a fully sealed light that undergoes regular cleaning.

FEATURES

- Efficacy up to 140 lm/W
- IP66 Ingress Protection
- IP69K Able to be washed down with high pressure water
- · 316 stainless steel & PMMA Housing

OPTIONS

- Suspension mounting available
- · Linkable solution available
- · DALI-2 Dimming controls available

www.enlighten.com.au | 1800 365 444









TUBULAR LIGHT enl-TL366

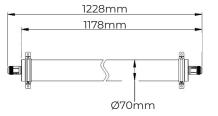


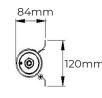
PRODUCT RANGE

Model #	Rated Power (W)	Luminous Flux (lm)	Dimensions (mm)	Weight (kg)
enl-TL366-30-1200-8yy-zz	30	4200	1150 0 (1.62
enl-TL366-40-1200-8yy-zz	40	5600	1178x84	

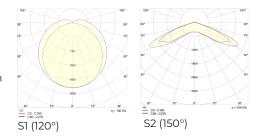
yy stands for CCT. Use 40 for 4000K or 50 for 5000K zz stands for Beam Angle

DIMENSIONS





PHOTOMETRICS



MOUNTING OPTIONS

Name	Item Code	Item Description
Suspension Mounting Cable	enl-TL366-SC	Allows for fitting to be suspended from ceiling

www.enlighten.com.au | 1800 365 444

TECHNICAL INFORMATION

Optical	
Light source	LED
CRI	Ra>80
CCT	4000K (5000K optional)
Beam Angle	120° (S1) or 150° (S2)
Luminaire efficacy	Up to 140lm/W
Electrical	
Power consumption	30W / 40W
Operating voltage & frequency	200-240VAC, 50/60 Hz
Power factor	> 0.9
Environmental	
IP rating	IP66 & IP69K
IK rating	IK06
Ambient temperature range	-30°C to +40°C
Material Composition (body)	Aluminium alloy
Material Composition (bracket / end caps)	316 Stainless steel
Material Composition (outer shell)	PMMA (anti corrosion cover)
LED Lifespan	>124,000hrs @L80B50
Warranty*	5 years
	Data subject to change without notice

* Refer to warranty policy

COMPLIANCE









